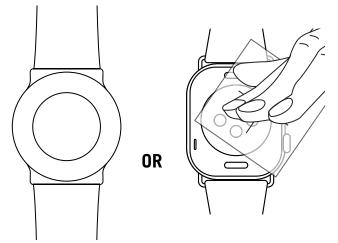
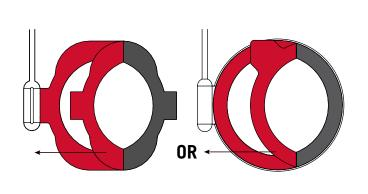


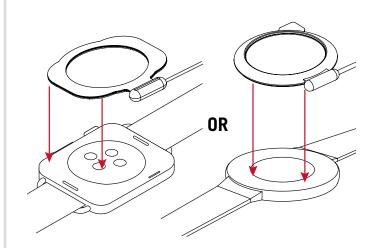
Clean the device with an alcohol wipe and let dry. Devices may be different form factors; the merchandising process is the same



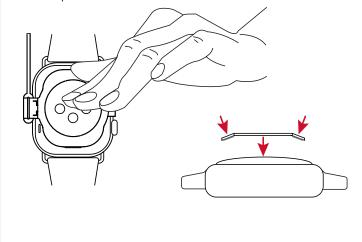
2 Peel VHB on the watch sensor.



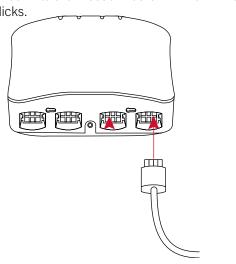
Place on the back of the device with the wire pointing off of the top of the device.



Press down for 10 seconds. Apply pressure to all areas of adhesive. Devices with curved surfaces will require extra pressure.



If using Freedom Core IITM insert the 6-pin Molex end of the sensor into the Freedom Core IITM Alarm Module until it clicks.



5a If using CX Flex[™] insert the USB-C end of the sensor into the CX Flex[™] until it clicks.

